


Complete and Customizable Communications Solutions

ADECIA









Complete Coverage from Sound Input to Output

ADECIA helps organizations overcome challenges with implementation, configuration and room acoustics by providing all components required for a successful installation - designed to work seamlessly together to reduce set up time, costs and complexities.

Reduce Time, Spend and Complexities

Audio/control signals can be transmitted with one network cable using audio network standard, "Dante", solving troublesome wiring and installation problems.

Natural and Comfortable Conversation Experiences

Each microphone is equipped with various processing functions and when combining with Yamaha's original voice processing technology "HVAD", it provides a smooth and stress-free remote conference conversation experience. HVAD (Human Voice Activity Detection) is Yamaha's technology to distinguish human voice from background noises. HVAD captures human voices and suppresses background noises, delivering a clear signal to the far end no matter where you meet.

Best Audio in Shortest Time

System automatically detects all components and configures them to be optimized for the room environment, taking into consideration location of speakers and microphones, reverberation characteristics of the room, and echo behavior. Setting up a room can be as easy as following the configurator through four steps of configuration.

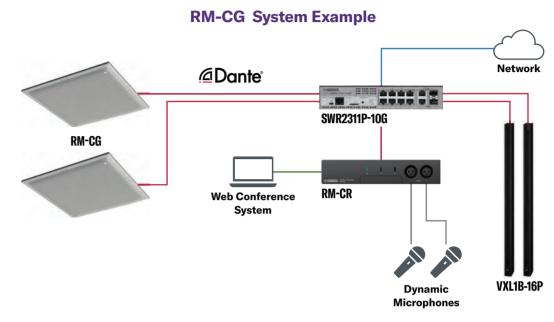
Customization Options to Fit Your Use Case

By offering a wide range of variations such as ceiling array microphones, and tabletop array microphones, ADECIA meets demands of different audio systems for each conference space and provides operations suitable for various environments.

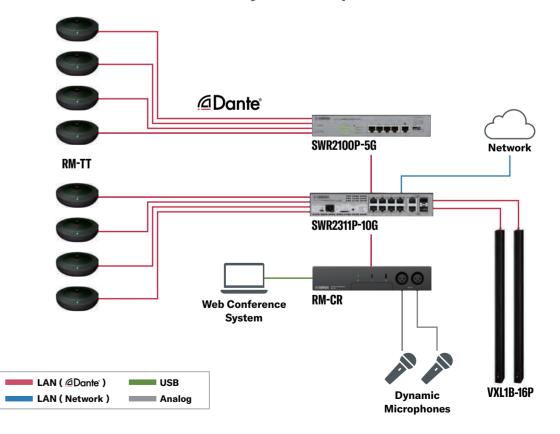
Integration into All Audio Environments

Equipped with various interfaces such as USB, Bluetooth®, SIP, and analog audio input/output terminals, the system allows the flexibility to use for both web conference system and telephone line conferences. Supporting Windows, macOS, iOS and Android, as well as compliance with market leading UC applications, ADECIA gives you the flexibility to customize the solution to your specific needs.

System Examples




RM-TT System Example



Sound Processing for High Quality Remote Conferencing Experience

Multi-beam Tracking (RM-CG)

Multi-beam Tracking is a signal processing technology that can track multiple speaking participants by combining the use of beamforming technology to form directivity with multiple microphone elements to pick up sound. With multiple beams, each beam tracks different speakers' voices when multiple speakers are present.



Auto Voice Tracking (RM-TT)

The RM-TT is equipped with Auto Voice Tracking (automatic speaker tracking function) in each microphone, allowing for flexible room layout and participant positioning. RM-CR automatically selects the closest microphone to the speaker to pick up sound, enabling a highly clear voice to the far end.



Unique Yamaha Processing Technologies

Yamaha's unique HVAD technology distinguishes the human voice vs. noise to block unneeded sound from being sent to the far-end.

ADAPTIVE ECHO CANCELLER

While other echo canceller's measure the room and set levels once, Yamaha's adaptive echo cancellation is constantly scanning the environment for changes to deliver an uninterrupted, echo-free audio stream.

AUTO GAIN CONTROL

This sound technology automatically adjusts voice levels to deliver a consistent, optimal volume level to the far-end, no matter if some voices are louder vs. weaker or closer vs. further away from the microphone. This automatic feature enables everyone to hear or be heard at an ideal level.

NOISE REDUCTION

When constant noise like a projector fan or air conditioner system enters the communication space, Yamaha's Noise Reduction technology removes these components to clearly convey the presenter's audio to the far-end.


DEREVERBERATION

Reverberation from an acousticaly-poor environment can make it difficult to distinguish a clear voice signal. Dereverberation suppresses these reverb components to deliver a highly-intelligible output.


Various Mounting Methods to Best Fit Your Usage

Ceiling Array Microphone RM-CG Installation

Ceiling Mount



Wire Mount



VESA Mount



Tabletop Array Microphone RM-TT Mount



Remote Conference Processor RM-CR Installation

Rack Mount



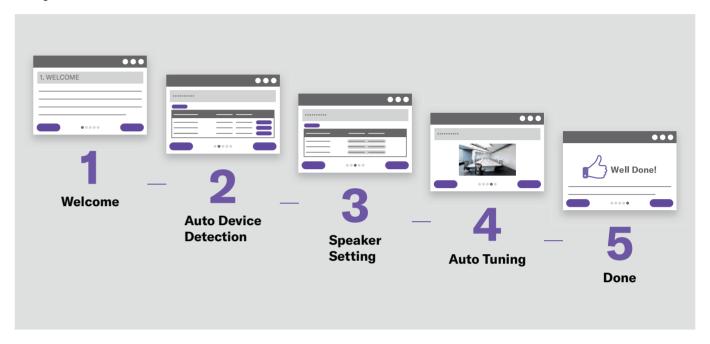
Table Mount



Setup Wizard

Quick Setup (RM-CR)

Follow the setup wizard on your web browser and with just a few clicks it will automatically adjust the audio according to your system's audio routing and room environment.



DSP Setting List (RM-CG)

Following items are able to customize.


DSP	Settings
	Off
Adaptive Echo Canceller	Gentle
Adaptive Ecilo Galicellei	Medium (Default)
	Strong
	Off
Noise Reduction	Gentle
Noise Reduction	Medium (Default)
	Strong
	Off
Dereverberation	Gentle
Deleverberation	Medium (Default)
	Strong


DSP	Settings		
	Off		
AGC: Type	Soft (Default)		
	Hard		
ACC-C	Slow (Default)		
AGC: Speed	Fast		
	1Ch Gating		
Auto Mixing	2Ch Gainsharing (Default)		
Auto wixing	4Ch Gainsharing		
	4Ch Mixing		
Beam Tracking: Speed	Fast (Default)		
beam fracking. Speed	Slow		
Programme Total Control of the Control	Disable (Default)		
Beam Tracking: Area Limitation	Enable		

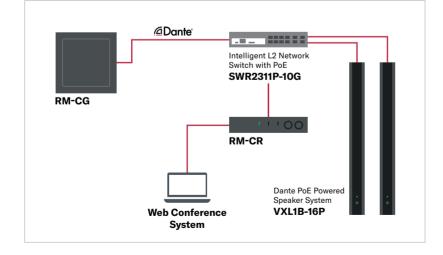
Flexible Application Support

RM-CG

With a simple and sophisticated design, the unit blends into high-end spaces and enables a clean and clear table.




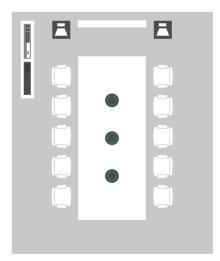


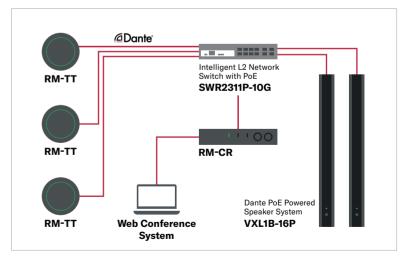


RM-TT

Scale and expand your coverage with the ability to increase the number of microphones used to fit your participant count. Up to 8 microphone pods (4 mics per pod) simply connect to the PoE switch.







Customization

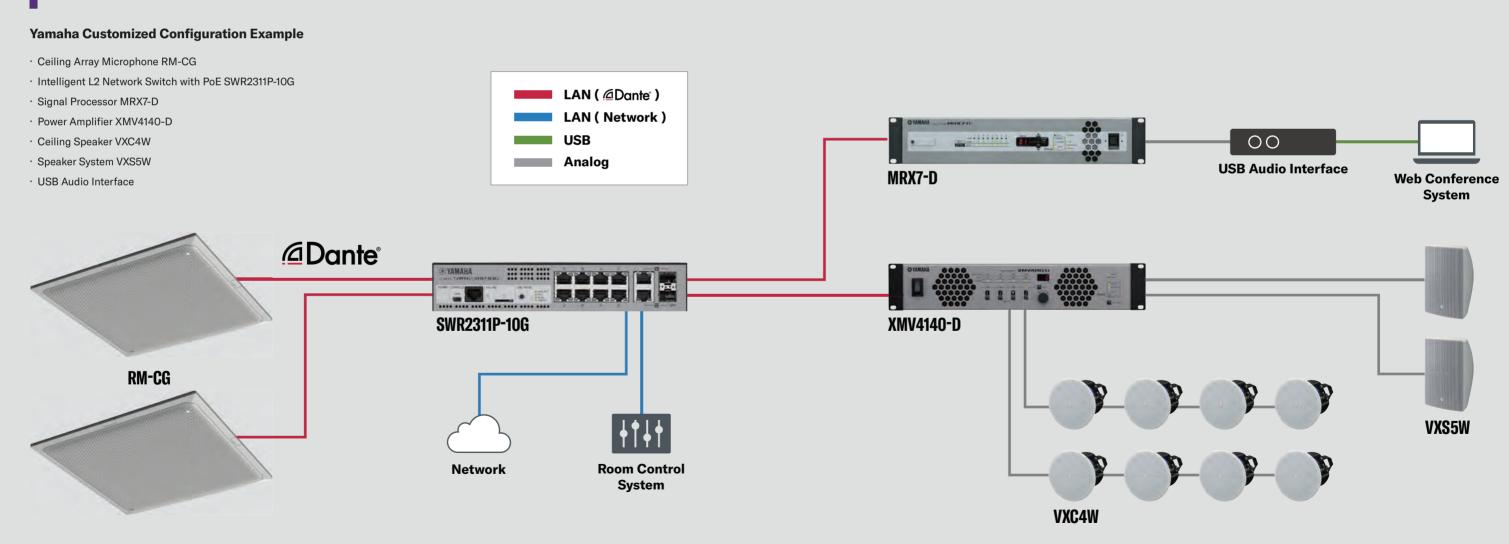
The new Yamaha microphone components (Ceiling Array Microphone RM-CG and Tabletop Array Microphone RM-TT) can also be integrated with other Yamaha or third party components for required solutions with the open API interface.

- * ProVisionaire or RM Device Finder may be required, please refer to the reference guide for details.
- · ProVisionaire: customizable control panel software for Yamaha PA systems
- RM Device Finder: application software for setting parameters of RM-CG

Customization Options

- Expand the number of microphone connections
- Expand peripheral devices/systems (amplifiers/speakers)

RM-CG System Example




Ceiling Array Microphone RM-CG



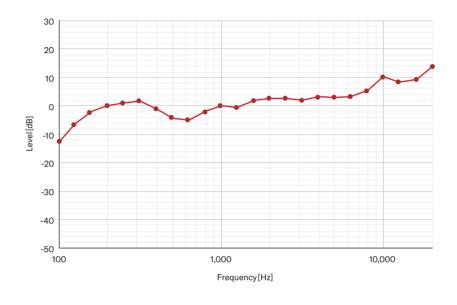
RM-CG

A ceiling array microphone equipped with unique audio signal processing technology that enables high-quality communication

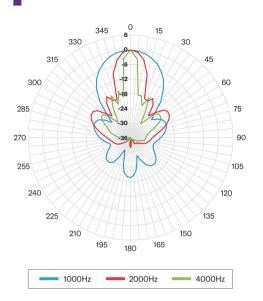
- · "Multi-beam Tracking" that scans for human voice and tracks simultaneous speech allowing for lively conversations
- Utilizes innovative Yamaha technologies like Adaptive Echo Canceller, Auto Gain Control, Noise Reduction, and Dereverberation
- Automatic detection and configuration with Remote Conference Processor RM-CR
- · Standard network audio support for "Dante"
- · Utilizes one PoE+ network cable connection avoiding troublesome wiring and enabling audio control via Dante
- Supports 3 types of mounting methods for use with a variety of ceiling conditions



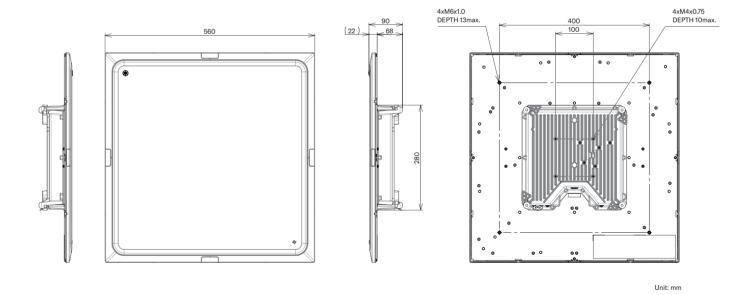
Frequency Response



Directional Characteristics



External View



 \mathbf{I} 15

Tabletop Array Microphone RM-TT



Tabletop Array Microphon

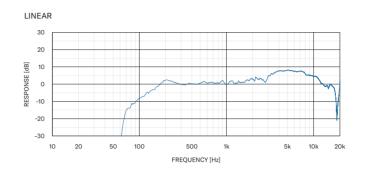
RM-TT

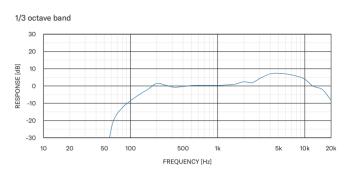
Tabletop array microphones provide a comfortable sound environment with no configuration needed

- · Auto Voice Tracking allows for flexible room layout and participant positioning
- · 6 types of microphone directivity to choose from, depending on the number of participants and meeting style
- Achieves comfortable sound quality by making full use of Adaptive Echo Canceller, Auto Gain Control, Noise Reduction, and Dereverberation
- When using Auto Voice Tracking, RM-CR automatically selects the microphone that is the nearest to speaker to pick up sound
- · Standard network audio support for "Dante"
- · Utilizes one PoE+ network cable connection avoiding troublesome wiring and enabling audio control via Dante
- · With an accessory, microphones can be fixed on tables



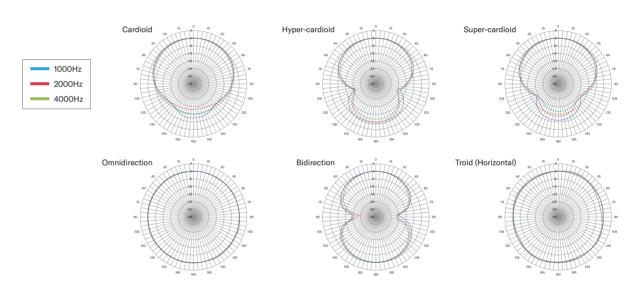
Frequency Response



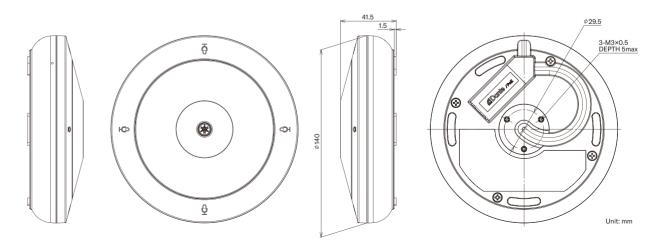


17

Directional Characteristics



External View



 $6 \,$

Remote Conference Processor RM-CR



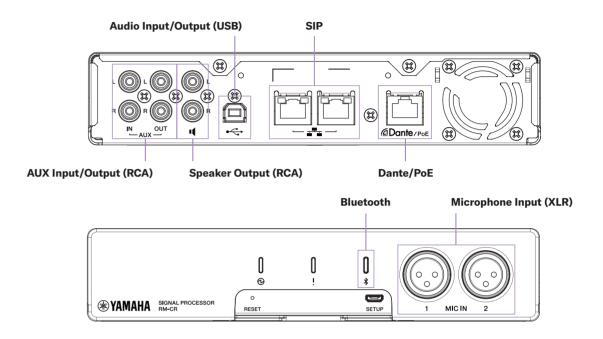
RM-CR

Signal processor at the heart of the ADECIA

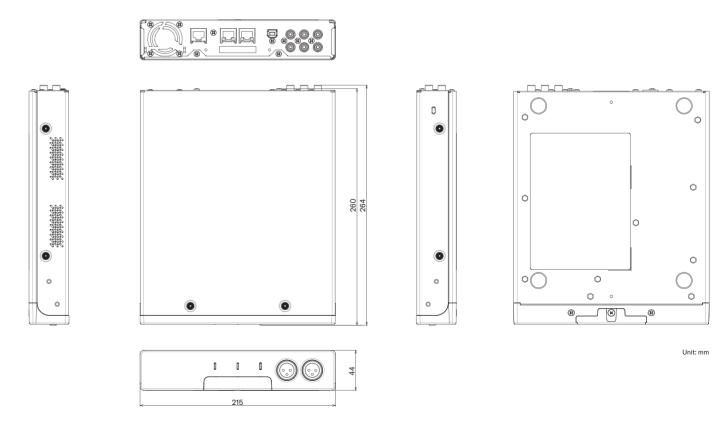
- Up to 2 RM-CG or 8 RM-TT, and 2 VXL1-16P can be connected via PoE switch
- · Automatically recognizes connected devices on the same network for audio routing
- Equipped with the Auto Tuning functions that automatically measure and provide the optimum sound settings for the environment
- $\bullet \ \, \text{Equipped with the Auto Mixer functions that automatically optimizes the mixing balance of audio input via Dante } \\$
- Equipped with various input/output connections such as USB, VoIP, analog audio, and Bluetooth
- · Standard network audio support for "Dante"; all compatible devices can be connected with single network cable



Connections



External View



 18

Specifications

RM-CG Specifications

	-				
	Dimensions		560 (W) x 90 (H) x 560 (D) mm (includes protrusion/microphone panel: 22mm)		
	Weight		5.6kg		
	Power Requirem	nents	PoE (IEEE 802.3af)		
	Maximum Powe		7.2W		
	Connector	Consumption	RJ45		
	In Operation	Temperature	0°C - 40°C		
	in operation	Humidity	30% - 90% (no condensation)		
	Storage	Temperature	-20°C - 60°C		
	Otorage	Humidity	20% - 90% (no condensation)		
	Indicator	· ramariy	Front indicator (Mute/Unmute & Status),		
Genera	maioatoi		Network port indicator		
<u>a</u>	Mount		Ceiling mount, Wire mount, VESA mount		
	Maximum Device Number with RM-CR		2		
	Accessories (* Including a spare respectively)		Construction description, (Guarantee), Grille x 1, Screws for grille (M3 x 8mm) x 5*, Screw cover x 4, Cutting template x 1, C ring x 1, Screws for C ring x 2, Hanger angle x 1, Screws for hanger angle (M4 x 20mm) x 5*, Terminal cover x 1, Safety wire x 1, Binding band x 1, Clamp plate x 2		
	Dust Protection		IP5X for dust protection (with terminal cover)		
	Plenum Rating		UL2043 (with terminal cover)		
Network	Ethernet		Dante, Remote Control, Web UI, PoE		
vork	Cable Requirem	ents	CAT5e or higher (STP)		
	Audio I/O	Dante	1in/2out		
	Sampling Rate		48kHz		
	Bit Depth		24bit		
	Latency		58ms (including signal processing)		
	Frequency Response		160Hz – 16kHz (-10dB)		
	Maximum Input Level of SPL (OdBFS)		117.8dB SPL		
Þ	Self Noise		-0.8dBA SPL		
dio	SN Ratio		94.8dBA		
	(Ref. 94dB SPL at 1kHz)				
	Sensitivity		-23.8dBFS/Pa		
	Dynamic Range		118.6dBA		
	Signal Processin	ng	Multi-beam Tracking, Adaptive Echo Canceller, Noise Reduction, Dereverberation, Auto Mixer, Auto Gain Control, Parametric EQ, Output Gain		

RM-TT Specifications

	Dimensions			140 (W) × 41.5 (H) × 140 (D) mm	
	Weight			310g	
	Power Requiren	nents	3	PoE (IEEE 802.3af)	
	Maximum Power Consumption			4.5W	
	Connector			RJ45	
G	In Operation	Tem	perature	0°C - 40°C	
		Hur	nidity	30% - 90% (no condensation)	
Genera	Storage	Tem	perature	-20°C - 60°C	
<u>a</u>		Humidity		20% - 90% (no condensation)	
	Indicator			Mute indicator (Mute/Unmute), Status indicator, Network port indicator	
	Maximum Device Number with RM-CR			8	
	Accessories			Installation manual, Tabletop mounting adapter, Screw for mounting x 3, Spacer x 3	
Z	Ethernet			Dante, Remote Control, Web UI, PoE	
Network	Cable Requirements		;	CAT5e or higher (STP)	
	Audio I/O		Dante	1in/2out	
	Sampling Rate			48kHz	
	Bit Depth			24bit	
	Latency			57ms (including signal processing)	
	Frequency Response			160Hz - 16kHz (-10dB)	
	Maximum Input Level of SPL (OdBFS)		el of SPL	106.8dB SPL	
	Self Noise			6.3dBA SPL	
Audio	SN Ratio (Ref. 94dB SPL at 1kHz)		Hz)	87.7dBA	
	Sensitivity			-12.8dBFS/Pa	
	Dynamic Range			100.5dBA	
	Signal Processing			Auto Voice Tracking, Selectable Polar Pattern (Cardioid, Hyper-cardioid, Super-cardioid, Omnidirectional, Bidirectional, Troid), Adaptive Echo Canceller, Noise Reduction, Dereverberation, Auto Mixer, Auto Gain Control, Parametric EQ, Output Gain	

RM-CR Specifications

	Dimensions		215 (W) x 44 (H) x 260 (D) mm		
	Weight		1.6kg		
	Power Requi	irements	PoE+ (IEEE 802.3at, LLDP), DC 48V		
	Maximum Po	ower Consumption	15.0W		
	In Operation	Temperature	0°C - 40°C		
		Humidity	30% - 90% (no condensation)		
General	Storage	Temperature	-20°C - 60°C		
era		Humidity	20% - 90% (no condensation)		
_	Indicator		Power indicator, Status indicator, Bluetooth indicator, Network port indicator x 3		
	Accessories		Installation manual, USB Cable (A-B) 5m (16.4ft), USB Cable (A-microB) 1m (3.3ft), Rubber foot x 4, Access panel		
	Options		Rack Mount Kit RM-MTL, Table Mount Kit RM-MRK		
	Ether1		Dante, Remote Control, Web UI, PoE+		
No.	Ether2/Ether3		Corporate Network, Remote Control, SIP, Web UI		
Network	USB Networ	k (Front)	USB2.0, Network Class, Web UI, Fixed IP		
ž	Cable Requirements		Ethernet1/2/3: CAT5e or higher (STP) USB Network: USB Cable (A-microB)		
	Audio I/O	Dante	16in/16out		
Ą		USB	USB2.0, Audio Class 1.0, Input: 2ch, Output: 2ch @48kHz		
Audio		Microphone Input	XLR Balanced, Input: 2ch		
		AUX	RCA Unbalanced (Line Level), Input: 2ch, Output: 2ch		
		Speaker Out	RCA Unbalanced (Line Level), Output: 2ch		

		Bluetooth	Version 4.2	
			Supported Profiles: HFP (1.6), A2DP, AVRCP	
			Supported Codec: CVSD, SBC, mSBC	
			Wireless Output: Class2	
			Maximum Communication Distance: 10m (32.8ft) (no obstacles)	
			Radio Frequency (Operational Frequency): 2,402MHz - 2,480MHz	
			Maximum Output Power (EIRP): 4.0dBm (2.5mW)	
A	Audio I/O	SIP	Call Handling: Dial, Answer, Hold, Resume, Forwarding, Do not disturb, Redial, Call timer, Call ID, Voice mail notifications (switch configured)	
Audio			Call Bridging: Supports bridging SIP, USB, BT and AUX calls. Join, Split, Hold, Resume, 5+1 lines: up to 2 SIP calls, 1 USB call, 1 Bluetooth call, 1 AUX, Plus the user	
			Codecs: G.711, G.722HD, G.729ab, G.726	
			DTMF Support: RTP event, SIP in-band, SIP info package	
			Security: SRTP support (RFC 1889), IETF SIP support (RFC 3261 and companion RFCs)	
	Sampling Rate		48kHz	
	Bit Depth		24bit	
	Latency		8ms (Dante In to USB Out, includes signal processing)	
	Frequency Response		20Hz - 20kHz	

RM-CR Analog Input Characteristics

Input Terminal	Input	Connector	
	Nominal	Max. before Clip	Connector
MIC IN 1/2	-46dBu	-26dBu	XLR-3-31 (Balanced)
AUX IN L/R	-14dBV	+6dBV	RCA Pin

RM-CR Analog Output Characteristics

0.1.17	0	Footbase 20 Novel and	Output Level		Connector
Output Terminal Source Impedance		For Use with Nominal	Nominal	Max. before Clip	
AUX OUT L/R	1kΩ	10kΩ	-14dBV	+6dBV	RCA Pin
SP OUT L/R	1kΩ	10kΩ	-14dBV	+6dBV	RCA Pin

Accessories/Options



Rack Mount Kit

RM-MRK

Mount kit for mounting the Remote Conference Processor RM-CR in a 19-inch rack (EIA standard).



Table Mount Kit

RM-MTL

Mount kit for mounting the Remote Conference Processor RM-CR on the table.



Intelligent L2 Network Switch with PoE

SWR2311P-10G

An intelligent L2 switch that has the optimal functions for Dante and can supply PoE to connected devices.

Maximum 30W can be supplied from each PoE-compliant port (240W in total).






Simple L2 Network Switch with PoE

SWR2100-10G SWR2100-5G

A simple L2 switch that has the optimal functions for Dante and can supply PoE to connected devices.

SWR2100-10G has 9 ports available for PoE power supply and can supply maximum 30W per port (70W in total).

SWR2100-5G has 4 ports available for PoE power supply and can supply maximum 30W per port (70W in total).



Dante PoE Powered Speaker System

 $\begin{array}{c} VXL1B\text{--}16P \text{ (Black)} \\ VXL1W\text{--}16P \text{ (White)} \end{array}$

A Dante powered speaker by PoE power supply.



YAMAHA CORPORATION